www.mof.gov.bh

Dashboard

Jan 1, 2009 - Mar 31, 2009

Comparing to: Site

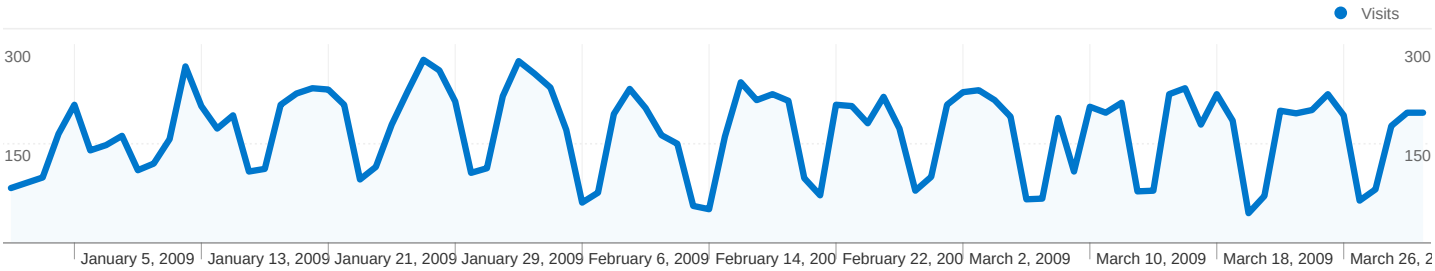

Site Usage

15,164 Visits

42.61% Bounce Rate

72,118 Pageviews

00:03:05 Avg. Time on Site

4.76 Pages/Visit

51.79% % New Visits

Visitors Overview

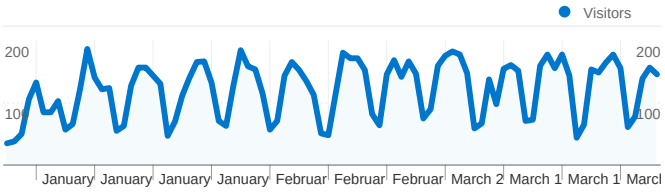

Visitors
8,332

Map Overlay world

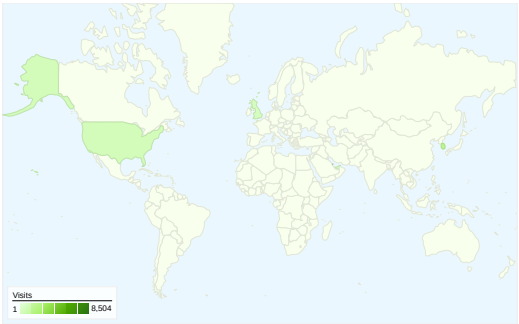

Traffic Sources Overview

- **Search Engines** 6,014.00 (39.66%)
- **Direct Traffic** 5,928.00 (39.09%)
- **Referring Sites** 3,222.00 (21.25%)

Content Overview

Pages	Pageviews	% Pageviews
/	8,104	11.24%
/arb/mofhome.asp	4,905	6.80%
/categorygroup.asp?cType=rule	2,357	3.27%
/CategoryListImage.asp?cType	1,964	2.72%
/ArticleList.asp?cType=news	1,710	2.37%

www.mof.gov.bh

Visitors Overview

Jan 1, 2009 - Mar 31, 2009

Comparing to: Site

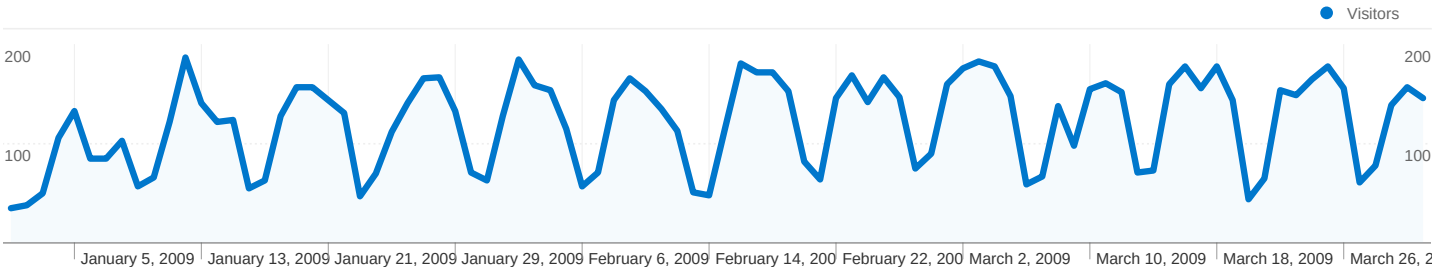

8,332 people visited this site

15,164 Visits

8,332 Absolute Unique Visitors

72,118 Pageviews

4.76 Average Pageviews

00:03:05 Time on Site

42.61% Bounce Rate

51.79% New Visits

Technical Profile

Browser	Visits	% visits
Internet Explorer	13,629	89.88%
Firefox	1,069	7.05%
Safari	138	0.91%
Chrome	103	0.68%
Yeti	95	0.63%

Connection Speed	Visits	% visits
Unknown	7,053	46.51%
DSL	3,787	24.97%
T1	3,719	24.53%
Cable	258	1.70%
Dialup	218	1.44%

www.mof.gov.bh

Traffic Sources Overview

Jan 1, 2009 - Mar 31, 2009
Comparing to: Site

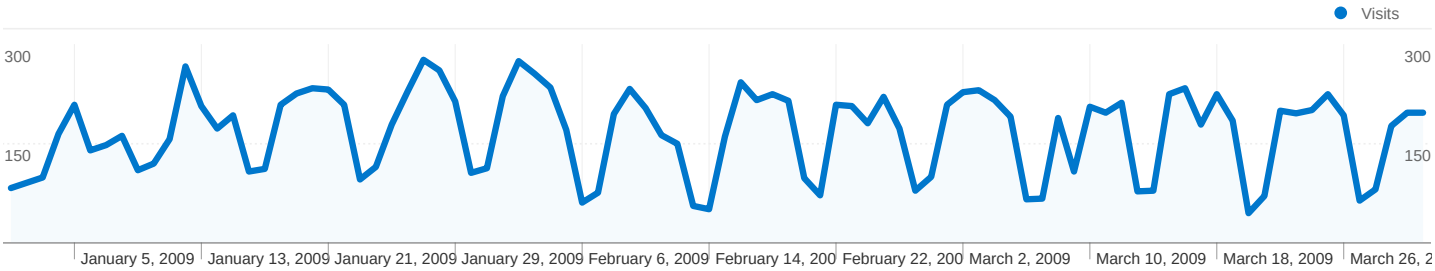

All traffic sources sent a total of 15,164 visits

39.09% Direct Traffic

21.25% Referring Sites

39.66% Search Engines

Search Engines
6,014.00 (39.66%)

Direct Traffic
5,928.00 (39.09%)

Referring Sites
3,222.00 (21.25%)

Top Traffic Sources

Sources	Visits	% visits
(direct) ((none))	5,928	39.09%
google (organic)	5,606	36.97%
mofhome (referral)	696	4.59%
e.gov.bh (referral)	593	3.91%
yahoo (organic)	151	1.00%

Keywords	Visits	% visits
وزارة المالية	553	9.20%
ministry of finance bahrain	388	6.45%
وزارة المالية البحرين	262	4.36%
bahrain ministry of finance	164	2.73%
ministry of finance	124	2.06%

Map Overlay

Jan 1, 2009 - Mar 31, 2009
Comparing to: Site

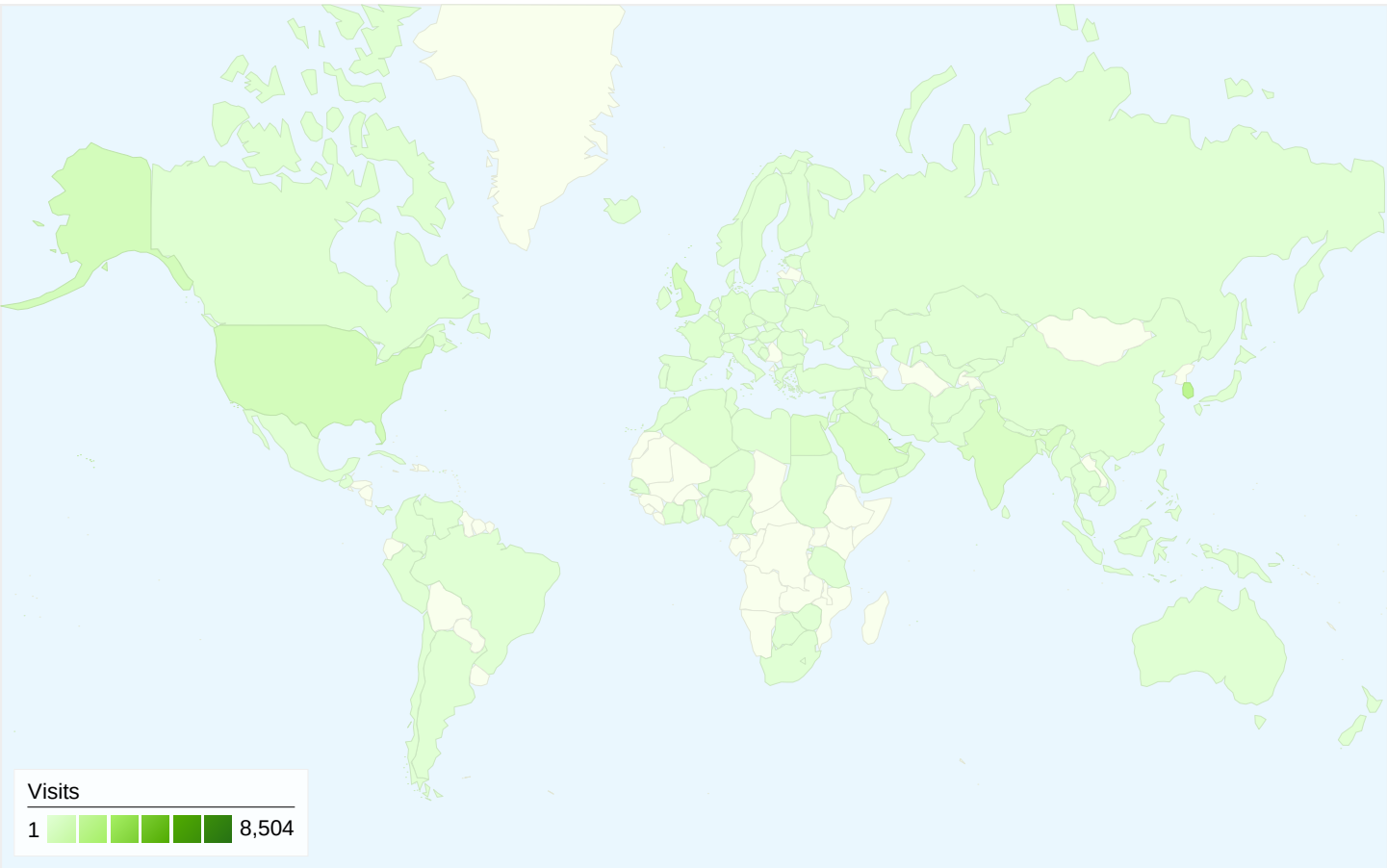

15,164 visits came from 124 countries/territories

Site Usage

Visits	Pages/Visit	Avg. Time on Site	% New Visits	Bounce Rate
15,164 % of Site Total: 100.00%	4.76 Site Avg: 4.76 (0.00%)	00:03:05 Site Avg: 00:03:05 (0.00%)	51.83% Site Avg: 51.79% (0.09%)	42.61% Site Avg: 42.61% (0.00%)

Country/Territory	Visits	Pages/Visit	Avg. Time on Site	% New Visits	Bounce Rate
Bahrain	8,504	4.35	00:03:35	44.51%	40.39%
South Korea	1,695	10.59	00:00:56	11.33%	35.04%
United States	637	3.08	00:01:48	67.50%	47.25%
United Arab Emirates	552	3.52	00:03:03	78.99%	48.37%
United Kingdom	513	3.69	00:03:26	74.66%	39.18%
India	378	2.79	00:02:20	81.22%	62.43%
Saudi Arabia	312	2.86	00:02:11	88.14%	53.85%
Egypt	289	3.54	00:04:10	70.24%	44.64%
Germany	157	4.03	00:03:31	80.25%	48.41%

Kuwait	**128**	3.68	00:02:48	74.22%	46.88%
					1 - 10 of 124

www.mof.gov.bh

Content Overview

Jan 1, 2009 - Mar 31, 2009
Comparing to: Site

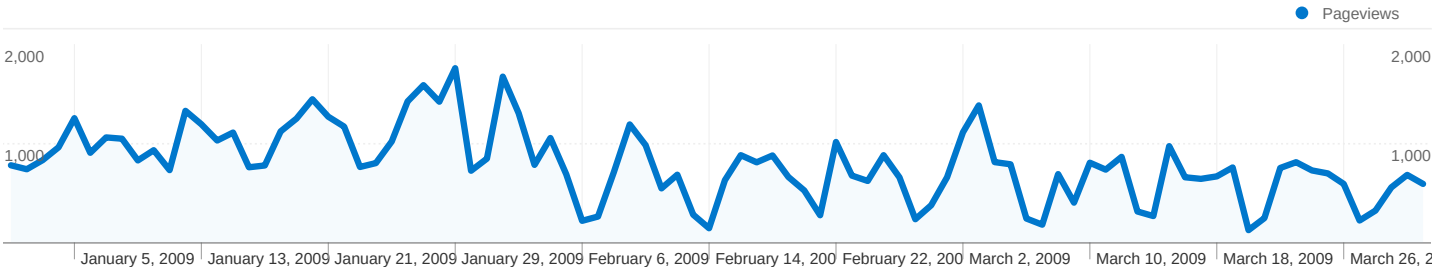

Pages on this site were viewed a total of 72,118 times

72,118 Pageviews

45,032 Unique Views

42.61% Bounce Rate

Top Content

Pages	Pageviews	% Pageviews
/	8,104	11.24%
/arb/mofhome.asp	4,905	6.80%
/categorygroup.asp?cType=rules	2,357	3.27%
/CategoryListImage.asp?cType=organ	1,964	2.72%
/ArticleList.asp?cType=news	1,710	2.37%